GALLERY® STEEL

garage doors

3-LAYER CONSTRUCTION



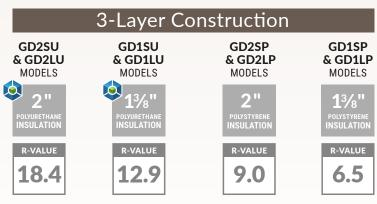
America's Favorite Garage Doors®



GALLERY® STEEL garage doors

The Gallery® Steel three-layer construction provides exceptional strength, energy efficiency and dent resistance as well as a beautiful carriage house appearance. The 2" or 1-3/8" thickness of Intellicore® polyurethane or bonded polystyrene insulation and thermal break makes these doors heat and cold resistant while the tongue-and-groove joint helps seal out wind, rain and snow. Available in short and long panels with multiple window options, the three-layer Gallery® Steel is virtually maintenance-free, so the first fabulous impression becomes a lasting impression.






Calculated door section R-value is in accordance with DASMA TDS-163.

Models with Ultra-Grain® finish and Black paint options are 25 gauge steel.

intellicore° insulation technology

Warmer. Quieter. Stronger.

Gallery® Steel garage doors
featuring Intellicore® insulation
technology represent the ultimate
smart choice for homeowners.
Clopay's Intellicore® insulation is
a proprietary polyurethane foam
that is injected into a garage door,
expanding to fill the entire structure.
The result is a door with incredible
strength and durability. Its dense
insulation also produces a quieter
door, and with one of the industry's
leading R-values of 18.4, it provides
year-round comfort and improved
energy efficiency. Smart, indeed.



STANDARD COLORS



- Exterior steel on standard color doors has a natural woodgrain texture.
- Doors can be painted to match the home's exterior using a high-quality latex exterior paint.
 Do not use oil-based paint.

*Additional charges apply.

Due to the printing process, colors may vary.

CUSTOM PAINT OPTION



Choose from over 1,500 Sherwin-Williams® paint colors to complement your home with Clopay's Color Blast® factory-finishing option. Our durable two-part paint system is tested and backed by a five-year warranty.

ULTRA-GRAIN® FINISH OPTION









Ultra-Grain® Oak Medium Finish

Ultra-Grain® Oak Dark Finish

Ultra-Grain® Oak Walnut Finish

Ultra-Grain® Oak Slate Finish

- Painted steel surface simulates a real stained door without the need of staining and the ongoing maintenance of wood.
- Oak woodgrain runs horizontal on stiles and vertical on panels for an authentic, natural look.
- Available in Medium, Dark, Walnut or Slate finishes that complement entry doors, shutters and other exterior stained wood products.
- Exterior steel surface on an Ultra-Grain® finish door has a stucco texture to create a more natural woodgrain appearance.
- Window frames, grilles and inserts are color matched to coordinate with the Ultra-Grain® finish patterns. All window options are available.

Additional charges apply.

LUSTRA™ FINISH







Black

Charcoal

Silver

Lustra $^{\text{M}}$ finished garage doors feature a Black or Charcoal matte look, while Silver has a brushed metallic look. Door exterior has a smooth textured steel surface.

- These modern doors feature thick 24 gauge surface steel.
- Lustra[™] finished doors cannot be painted.


Additional charges apply.

Not available on Models GD1SU, GD1LU, GD2SP, GD2LP, GD1SP and GD1LP.

SHORT PANEL WINDOW AND TOP SECTION OPTIONS

Doors range from 6'0" to 16'0" high and 6'2" to 20'0" wide. Consult your Clopay Dealer for size options.

MODELS GD1SP, GD1SU, GD2SP AND GD2SU



Long Top Section		ARCH1		
Plain Short		Vertical Grille on ARCH1		
Plain Long		Grille on ARCH1		
REC12		ARCH2		
REC14		Vertical Grille on ARCH2		
<u>SQ22</u>		Grille on ARCH2		
<u>SQ24</u>		ARCH3		
Wrought Iron Short		Vertical Grille on ARCH3		
Wrought Iron Long*		Grille on ARCH3		
		Wrought Iron Arch*	63660 63660 	63660 63660 63660 ""

LONG PANEL WINDOW AND TOP SECTION OPTIONS

Doors range from 6'0" to 16'0" high and 7'8" to 20'0" wide. Consult your Clopay Dealer for size options.

MODELS GD1LP, GD1LU, GD2LP AND GD2LU



Short Top Section		ARCH1		
Plain Short		Vertical Grille on ARCH1		
Plain Long		Grille on ARCH1		
REC12		ARCH2		
REC14		Vertical Grille on ARCH2		
<u>SQ22</u>		Grille on ARCH2		
<u>SQ24</u>		ARCH3		
Wrought Iron Short		Vertical Grille on ARCH3		
Wrought Iron Long*	t .	Grille on ARCH3		
		Wrought Iron Arch*		11 II

WINDOW OPTIONS



*Not available with Lustra™ finishes. Long and short windows may be used on any Gallery® Steel 3-layer model. Double-strength glass is standard. Optional obscure, 3/4" insulated and 3/4" insulated obscure glass is available on all Gallery® Steel 3-layer models. Additional charges for optional glass apply Acrylic windows require special cleaning. See care and maintenance manual.

Windows are available single pane or insulated in clear, frosted, seeded, obscure and rain designs. Clear acrylic also available.



ADDITIONAL FEATURES



Large authentic arch window designs. Ultra-Grain® finish window frames, grilles and inserts are color coordinated to Medium, Dark, Walnut and Slate finishes.



2" thick polystyrene doors and all Intellicore® polyurethane insulation doors come standard with 10-ball nylon rollers and heavy-duty 14 gauge steel hinges.



Energy-efficient thermal break. Polyurethane model shown.

- Hot-dipped galvanized steel interior and exterior skins with a baked-on primer and top coat help ensure a virtually maintenance-free door with long-lasting beauty.
- Replaceable vinyl bottom weatherseal in a corrosion-resistant retainer helps seal out the elements.
- 2" thick polystyrene doors and all Intellicore® polyurethane insulation doors comply with 2015 IECC air infiltration requirement of 0.40 cfm/ft2 or less (IECC, Section C402.5.2).
- See your Clopay Dealer for WindCode® door availability.

DECORATIVE HARDWARE

STANDARD



Doors come standard with color-matched lift handles.

OPTIONAL



Note: Decorative hardware options vary based on door widths. Standard hardware is not provided if a lock is chosen. See your






(Complements Spade Lift Handles

and Spade Step Plate)







†Aluminum construction

*Door may not open properly if installed near the top depending on opening dimensions and lift type See your Clopay Dealer for more details.

ENVIRONMENTAL ASSURANCE

Clopay doors are compliant with environmental laws and regulations and do not contain HFCs.

- California SB 1013
- New Jersey A-5583/S-3919 Greenhouse Gas Bill
- Washington HB 1112 Hydrofluorocarbon Greenhouse Gas Emissions
- Canadian regulations amending the ozone-depleting substances and halocarbon alternatives regulations

WARRANTIES





LIMITED 3YR WARRANTY



Visit clopaydoor.com or call 1-800-2CLOPAY (225-6729) for more information on Clopay, America's Favorite Garage Doors. Follow us on



















OPEN CAMERA